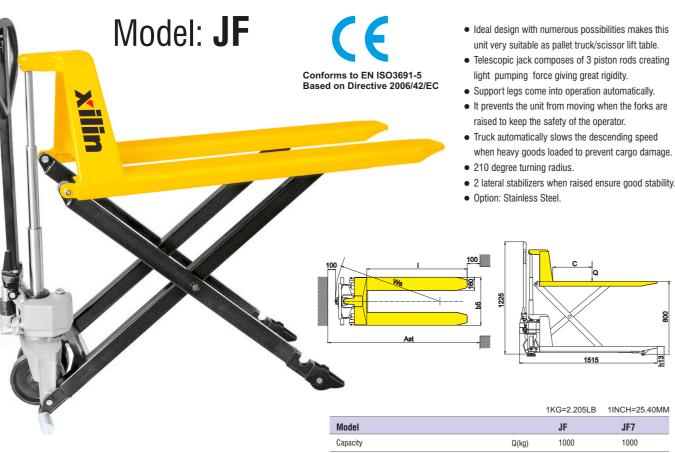
High Lift Truck

Electric High Lift Truck



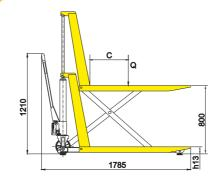
Model: JF7

Xilin

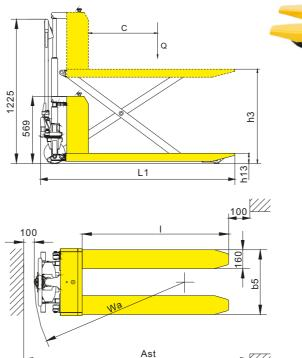
		1KG=2.205LB	1INCH=25.40MM
Model		JF	JF7
Capacity	Q(kg)	1000	1000
Lowered fork height	h ₁₃ (mm)	85	85
Steering wheel	mm	Φ180X50	Ф180X50
Fork wheel	mm	Φ74Χ50	Φ74X50
Fork length	I (mm)	1150	1220
Width overall forks	b₅(mm)	520/550/685	550/685
Aisle width for pallets 1000x1200 crossways	A _{st} (mm)	1715	1985
Aisle width for pallets 800x1200 lengthways	A _{st} (mm)	1765	1985
Turning radius	W _a (mm)	1360	1670
Service weight	kg	104-115	104-115

· Improved safety: Automatic activation of self adjusting stabilizers when lifting loads higher than 400 mm for maximum stability.

- Great stability: Extra long front legs increase the stability when handling unevenly loaded pallets.
- Quick-lift operation: Quick-lift function doubles the lifting speed when lifting loads less than 250kg.











1KG=2.205LB 1INCH=25.40MM

Model JFD8 Capacity Q(kg) 1000 Lowered fork height h₁₃(mm) 85 Steering wheel mm Φ 180x50 Fork wheel Φ74x50 mm Max. lift height 800 h₂(mm) Overall length 1652 L₁(mm) Fork length 1245 l (mm) Width overall forks b₅(mm) 550/685 Aisle width for pallets 1000x1200 crossways A_{st}(mm) 1852 Aisle width for pallets 800x1200 lengthways A_{st}(mm) 1852 Turning radius W_a(mm) 1480 Lift motor rating at S3 15% 0.7 kW Battery voltage, nominal capacity K10 V/Ah 12/100 Battery weight 31 kg Service weight (with battery) kg 181